

MID-MARKET INVESTMENT BANKING

December 2023 M&A Dashboard



December 2023 M&A Trends

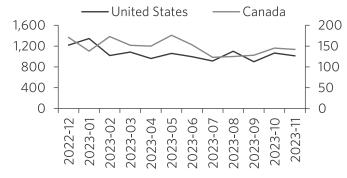
November witnessed a continued resilience of the U.S. economy and major central banks globally paused their rates hikes, with the Fed maintaining its target rate range unchanged at 5.25%-5.50%. Equities recorded their strongest performance in 3 months, with the S&P500 and the NASDAQ surging 9.1% and 10.8%, respectively. Meanwhile, M&A transaction volume remains stable and close to the levels witnessed during the last seven months. With the end of 2023 approaching, there is now sufficient data to observe trends that were logically expected to emerge following the rapid increase in interest rates and an increased expectation of an economic slowdown. As expected, consumer products and real estate are the two sectors that suffered the most so far in 2023, with transaction volume declines of 28% and 54%, respectively, compared to an overall decline in volume of 7.4% for the overall market. Only two sectors witnessed an increase in transaction volume in 2023: communication services and financials. In our own experience, while we see transactions taking longer to close and more cautious buyers, we continue to see strong valuations and significant interest for businesses in sectors with tailwinds.

Quarterly valuation and leverage analysis

Valuations on deals completed in Q2 2023 had an average TEV/EBITDA multiple of 6.4x, decreasing from the 8.0x average recorded in Q1 2023 and in line with the 6.8x average set in Q4 2022. The decrease in valuation multiples was largely driven by deals with a TEV of \$10M to \$50M.

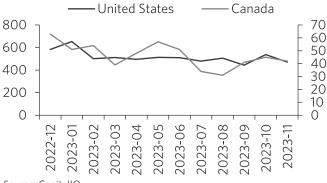
Meanwhile, total debt/EBITDA on platform deals decreased to an average of 3.1x, with senior leverage constant at 2.3x and subordinated debt decreasing to 0.8x. The decrease in leverage is largely driven by small and mid-sized transactions which rely more heavily on mezzanine financing. However, beyond the reported relative stability in leverage multiples, the more cautious lending environment continues to affect most transactions.

M&A Volume - US & CA



Source: CapitalIQ.

Private Equity M&A Volume - US & CA

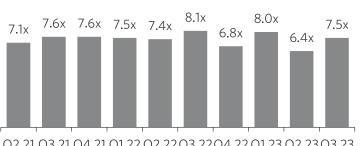


Source: CapitallQ.

Mid-Market M&A Multiples - US & CA

Source: GF Data.

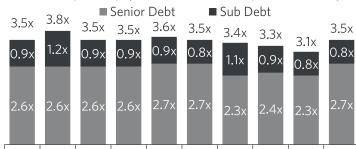
US & Canada private equity transactions \$10-\$250M



Q2 21 Q3 21 Q4 21 Q1 22 Q2 22 Q3 22 Q4 22 Q1 23 Q2 23 Q3 23

Mid-Market M&A Leverage - US & CA

US & Canada private equity transactions \$10-\$250M, platforms deals only



Q2 21 Q3 21 Q4 21 Q1 22 Q2 22 Q3 22 Q4 22 Q1 23 Q2 23 Q3 23

Source: GF Data.

Canadian M&A activity by sector - notable transactions

Sector	Percent (%) of M&A volume	Acquirer	Target	Target description
Materials	November 2023 24% Last twelve months 23%		KHOEMACAU COPPER MINING	Copper and silver mining and exploration firm
Industrials	16% 19%	OPENGATE CAPITAL	PLAYER ONE	Amusement and gaming equipment distributor
Information Technology	10% 12%	✓ Sumeru	QA	Capital markets access platform
Communication Services	8% 6%	cars.com	Dealer-to-Consumer Web Solutions	Provides digital marketing services
Financials	8% 9%	♥ FLEETCOR°	pay by phone	Provides mobile payment services for the parking industry
Consumer Discretionary	7% 7%	sternpartners	GRAFT N APPAREL	Retailer of men's clothing
Real Estate	7% 6%	Primaris	Commercial Property	Comprises a shopping centre in Halifax
Consumer Staples	6% 5%	B Premium Brands	Menumer tée	Marine product processor
Energy	6% 5%	FVARUM ENERGY TECHNOLOGIES	Variperm ENERGY SERVICES	Manufactures equipment for the oil and gas industry
Health Care	5% 7%	Sienna SENIOR LIVING	Micola Lodge Care Community	Comprises a community care facility
Utilities	2% 1%	Trans∧lta	HEARTLAND GENERATION	Owns and operates electricity generation plants

Source: CapitalIQ.

About us

CIBC Mid-Market Investment Banking is a leading M&A advisor, providing services to private companies:

- Divestitures
- Acquisitions and management buyouts
- Raising equity capital and securing debt financing

cibc.com/mmib

Toronto

Trevor Gough
416 271-3660
trevor.gough@cibc.com

Dylan Moran 289 259-7687 dylan.moran@cibc.com Christian Davis
416 371-7238
christian.davis@cibc.com

Jarred Seider 416 888-3757 jarred.seider@cibc.com lain Gallagher 647 531-6044 iain.gallagher@cibc.com

Daniel Lee (Technology) 416 242-5694 daniel.lee@cibc.com

Montreal

Philippe Froundjian 514 927-5173 philippe.froundjian@cibc.com

Gabriel Fugère 514 836-0773 gabriel.fugere@cibc.com Abboud Kaplo 438 882-6243 abboud.kaplo@cibc.com

Edmonton

Graham Drinkwater 587 983-3134 graham.drinkwater@cibc.com

Calgary / Vancouver

Amun Whig 403 200-9171 amun.whig@cibc.com

Raymond Zhang
778 858-6698
raymond.zhang1@cibc.com

This document has been prepared by CIBC Capital Markets FOR DISCUSSION PURPOSES ONLY. CIBC Capital Markets expressly disclaims any liability to any other person who purports to rely on it. These materials may not be reproduced, disseminated, quoted from or referred to in whole or in part at any time, in any manner or for any purpose, without obtaining the prior written consent of CIBC Capital Markets. The materials described herein are provided "as is" without warranty of any kind, either express or implied, to the fullest extent permissible pursuant to applicable law, including but not limited to the implied warranties of merchantability, operation, usefulness, completeness, accuracy, timeliness, reliability, fitness for a particular purpose or non-infringement. The information and data contained herein has been obtained or derived from sources believed to be reliable, without independent verification by CIBC Capital Markets, and we do not represent or warrant that any such information or data is accurate, adequate or complete and we assume no responsibility or liability of any nature in connection therewith. CIBC Capital Markets assumes no obligation to update any information, assumptions, opinions, data or statements contained herein for any reason or to notify any person in respect thereof.

CIBC Capital Markets is a trademark brand name under which Canadian Imperial Bank of Commerce ("CIBC"), its subsidiaries and affiliates provide products and services to our customers around the world. Securities and other products offered or sold by CIBC Capital Markets are subject to investment risks, including possible loss of the principal invested. Each subsidiary or affiliate CIBC is solely responsible for its own contractual obligations and commitments. Unless stated otherwise in writing CIBC Capital Markets products and services are not insured by the Canada Deposit Insurance Corporation, the Federal Deposit Insurance Corporation, or other similar deposit insurance and are not endorsed or guaranteed by any bank. The CIBC logo and "CIBC Capital Markets" are trademarks of CIBC, used under license. All other trademarks are owned by their respective trademark owners.