

# MID-MARKET INVESTMENT BANKING

M&A Dashboard - April 2021

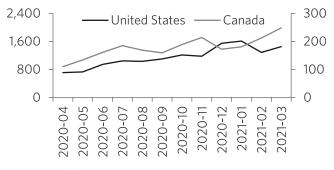


This past month saw the one year mark of the pandemic. The M&A market experienced some of the lowest lows and the highest highs in recent history. Here are the key trends observed when comparing Canadian M&A data for the twelve months ended March 31, 2021 to the prior twelve-month period. First and perhaps most surprising, there has been more transaction activity over the last twelve month period than in any corresponding period in the last 20 years. The mix of transactions compared to last year is however quite different, with the materials, financials and health care sectors experiencing the largest increase, offset by lower activity in the industrials, real estate and consumer discretionary sectors. With the vaccine rollout accelerating, we would expect to see cyclical sectors further recover over the next few months.

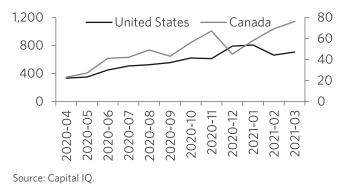
The 2020 average mid-market M&A transaction multiple ended the year at 7.1x EBITDA, which is exactly the same average multiple observed in 2019. While the headline average multiple is the same, the mix of transactions by industry differs. Aside from the shift in sectors discussed at length in previous dashboards and newsletters, 2020 witnessed a widening valuation gap between higher and lower quality assets. Businesses with above average financials transacted at an all-time-high, 27% higher EBITDA multiple than other transactions. This data confirms anecdotal evidence we gathered as the pandemic unfolded, which indicated that buyers and investors were becoming increasingly selective.

Leverage data for Q4 2020 indicates a slight increase to 3.8x EBITDA, continuing on its recovery path towards the 3.9x to 4.1x average observed over the last few years. Of note, the subordinated debt portion of total leverage decreased by 0.4x in favour of senior leverage, indicating increased confidence from lenders in Q4 2020.

#### M&A volume - U.S. and Canada

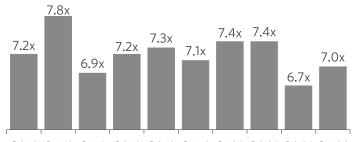


Private equity M&A volume - U.S. and Canada



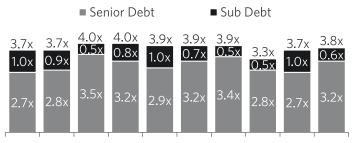
Source: Capital IQ.

#### Mid-Market M&A multiples - U.S. and Canada



Q3 18 Q4 18 Q1 19 Q2 19 Q3 19 Q4 19 Q1 20 Q2 20 Q3 20 Q4 20 Source: GF Data.

#### Mid-Market M&A leverage – U.S. and Canada



Q3 18 Q4 18 Q1 19 Q2 19 Q3 19 Q4 19 Q1 20 Q2 20 Q3 20 Q4 20 Source: GF Data.

# Canadian M&A activity and notable transactions by sector

Sector	Percent (%) of M&A volume	Acquirer	Target	Target description
Materials	March 202123%Last twelve months28%	Newmont.	<b>GT</b> GOLD	Gold exploration company
Real Estate	12% 8%	Summit IREIT	Office Complex	765,000 sq.ft. office complex in Montreal
Health Care	11% 9%	SeaSpine	SURGICAL	Designs and develops machine-vision image guided surgery systems
Industrials	10% 12%	BUNZL	PININACLE	Distributor of sanitation supplies and foodservice packaging
Information Technology	10% 11%	quadient	🔩 Beanworks	Provides accounts payable software
Financials	8%	Munich RE 🗐	GroupHEALTH	Provides group insurance brokerage services
Communication Services	7% 5%	<b>Cleaf.</b> mobile	TRULY SOCIAL GAMES	Developer and publisher of mobile games
Consumer Discretionary	7% 5%	asmodee	GAMES	Publisher of board games
Energy	6% 5%	VERTEX		Provider of oilfield services
Consumer Staples	5% 5%	B Premium Brands	Distribution Côte-Nord	Food distributor
Utilities	1% 1%	P	Solar Projects	Portfolio of 62 solar projects with total capacity of 11MW

Source: Capital IQ.

# About us

CIBC Mid-Market Investment Banking is a leading M&A advisor, providing services to private companies:

- Divestitures
- Acquisitions and management buyouts
- Raising equity capital and securing debt financing

cibc.com/mmib

#### Toronto

Trevor Gough 416 980-7341 trevor.gough@cibc.com

Wes Zimmerman (Financial Sponsor Coverage) <u>416 306-9166</u> wes.zimmerman@cibc.com

Dylan Moran 416 780-7579 dylan.moran@cibc.com Christian Davis <u>416 980-3268</u> christian.davis@cibc.com

Daniel Lee (Technology) <u>416 243-5694</u> daniel.lee@cibc.com lain Gallagher <u>416 784-7652</u> iain.gallagher@cibc.com

Asha Soares (Technology) <u>416 242-1525</u> <u>asha.soares@cibc.com</u>

### Halifax

Adrian Snow 902 428-4759 adrian.snow@cibc.com

#### Calgary

Amun Whig 403 221-5512 amun.whig@cibc.com

#### Vancouver

Grant Wallace 604 665-1380 grant.wallace@cibc.com

## Montreal

Philippe Froundjian 514 876-2998 philippe.froundjian@cibc.com

### Edmonton

Graham Drinkwater 780 420-4843 graham.drinkwater@cibc.com Gabriel Fugere <u>514 876-6651</u> gabriel.fugere@cibc.com

Amir Tabet <u>780 969-3438</u> amir.tabet@cibc.com

This document has been prepared by CIBC Capital Markets FOR DISCUSSION PURPOSES ONLY. CIBC Capital Markets expressly disclaims any liability to any other person who purports to rely on it. These materials may not be reproduced, disseminated, quoted from or referred to in whole or in part at any time, in any manner or for any purpose, without obtaining the prior written consent of CIBC Capital Markets. The materials described herein are provided "as is" without warranty of any kind, either express or implied, to the fullest extent permissible pursuant to applicable law, including but not limited to the implied warranties of merchantability, operation, usefulness, completeness, accuracy, timeliness, reliability, fitness for a particular purpose or non-infringement. The information and data contained herein has been obtained or derived from sources believed to be reliable, without independent verification by CIBC Capital Markets, and we do not represent or warrant that any such information or data is accurate, adequate or complete and we assume no responsibility or liability of any nature in connection therewith. CIBC Capital Markets assumes no obligation to update any information, assumptions, opinions, data or statements contained herein for any reason or to notify any person in respect thereof.

CIBC Capital Markets is a trademark brand name under which Canadian Imperial Bank of Commerce ("CIBC"), its subsidiaries and affiliates provide products and services to our customers around the world. Securities and other products offered or sold by CIBC Capital Markets are subject to investment risks, including possible loss of the principal invested. Each subsidiary or affiliate CIBC is solely responsible for its own contractual obligations and commitments. Unless stated otherwise in writing CIBC Capital Markets products and services are not insured by the Canada Deposit Insurance Corporation, the Federal Deposit Insurance Corporation, or other similar deposit insurance and are not endorsed or guaranteed by any bank. The CIBC logo and "CIBC Capital Markets" are trademarks of CIBC, used under license. All other trademarks are owned by their respective trademark owners.