

## Investor Fact Sheet – Q3 2020

#### **Our Strategy**

We are building a relationship-oriented bank for a modern world. To achieve our strategic objectives of delivering superior client experience and shareholder returns, we are focused on four key areas:

- 1. Delivering a modern relationship-banking value proposition to our clients;
- 2. Diversifying our earnings growth;
- 3. Optimizing our operational efficiency; and
- 4. Maintaining capital and balance sheet discipline.

Metrics	2019	2020 (As of July 31)	
Total Assets	\$651.6B	\$768.5B	
Deposits	\$485.7B	\$566.1B	
Loans and Acceptances	\$398.1B	\$414.5B	
Common Equity Tier 1 Ratio	11.6%	11.8%	
Market Capitalization	\$50.0B	\$41.4B	
al Shareholder Return (1-Year) 4.2% (5.16)%		(5.16)%	

### **Credit Ratings**

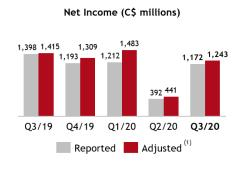
	DBRS	Moody's	Standard & Poor's	Fitch
Deposit /Counterparty <sup>1,2</sup>	AA	Aa2	A+	AA
Bail-In Senior <sup>3</sup>	AA (low)	A2	BBB+	AA-
Short Term	R-1(high)	P-1	A-1	F1+
Outlook	Stable	Stable	Stable	Negative

<sup>1</sup> DBRS LT Issuer Rating; Moody's LT Deposit and Counterparty Risk Assessment Rating; Standard & Poor's Issuer Credit Rating; Fitch LT Deposit Rating and Derivative Counterparty Rating.

<sup>2</sup> Includes senior debt issued prior to September 23, 2018 as well as senior debt issued on or after September 23, 2018 which is not subject to the bail-in regulations.

<sup>3</sup> Subject to conversion under the bank recapitalization "bail-in" regime.

## **Financial Highlights**

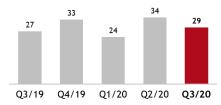


Earnings Per Share (C\$) 3.06 3.10 2.58 <sup>2.84</sup> 2.63 0.83 0.94 





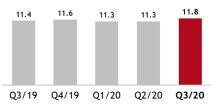
PCL Ratio on Impaired (basis points)



Adjusted Efficiency Ratio (%)<sup>(1)</sup>



Common Equity Tier 1 Ratio (Basel III) (%)



5.82

Dividend

20

<sup>(1)</sup> Non-GAAP measure. See Non-GAAP measures within the Notes to Users section on page 1 of the Q3/20 Supplementary Financial Information available on <u>www.cibc.com</u>.

### **Shareholder Information**



2015 2016 2017 2018 2019 06 07 08 09 10 11 12 13 14 15 16 17 18 19 For A Note About Forward-Looking Statements, please refer to page 1 of the Q3/20 Management's Discussion and Analysis available on

www.cibc.com. For further details relating to the above financial metrics, please refer to the quarterly and annual reports available available on

# Contact Information

#### Geoff Weiss, Senior Vice-President, Investor Relations

https://www.cibc.com/en/about-cibc/investor-relations/quarterly-results.html.

Tel: (416) 980-5093 | Email: investorrelations@cibc.com | Website: www.cibc.com

#### **Dividend History**