

MID-MARKET INVESTMENT BANKING 2020 YEAR IN REVIEW

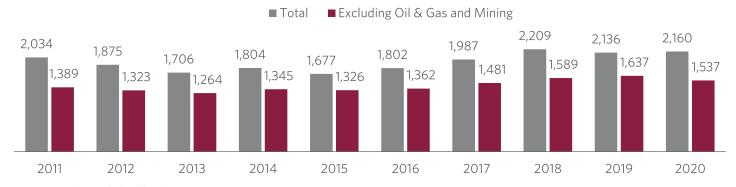
Market Update



For the first two months of 2020, we felt on track to repeat the high watermark of closed transactions in 2019 ... and then everything changed.

This article provides our observations and insights on the Canadian M&A market as we draw a line under 2020 and wonder what 2021 has in store.

Annual Canadian M&A Volume (number of deals)



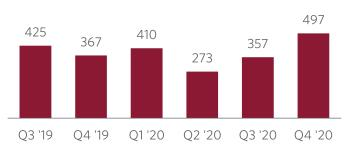
Source: Capital IQ, excludes all real estate transactions.

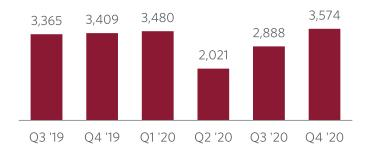
Looking back

From the 10 year chart above, M&A activity in 2020, at least on an annual basis, was very respectable. Though not as strong as 2019 for diversified businesses (excluding real estate and resources), volumes were comfortably above the long term average. As we all know, the real story lies in the quarterly data.

Canadian transaction count (Q3-19 to Q4-20)

U.S. transaction count (Q3-19 to Q4-20)





Source: Capital IQ, excludes real estate and resource transactions.

The strong volumes observed in Q4 made up for some, but not all, of the declines in Q2, as many of the transactions that had stalled were restarted mid-year and closed by year end. The US saw a steeper decline in Q2 and has experienced a slower restart to M&A activity.

Most active industries in 2020

Other 34% 1,537 Canadian transactions Financials 14% Consumer

Healthcare

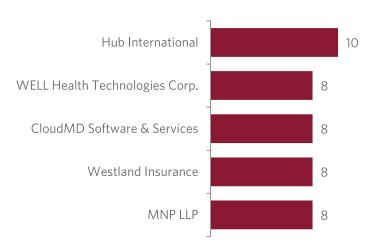
12%

Source: Capital IQ, excludes real estate and resource transactions.

Staples

8%

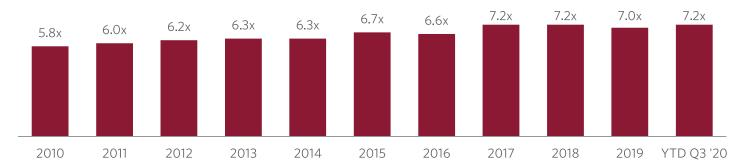
Most active acquirors in 2020



As in 2019, the most active sectors continued to be Industrials, Information Technology, Financials and Healthcare, collectively making up over 50% of transaction volume. Perhaps not surprisingly, Consumer Staples replaced Consumer Discretionary as the next most active sector. Notably, Hub International repeated as the most active acquiror of Canadian assets with 10 roll-up acquisitions completed in the insurance brokerage sector. WELL Health made the leaderboard this year and was the buyer in one of our deals.

From a valuation perspective, the available data indicates that acquisition multiples have held up. According to GF Data, multiples paid by private equity firms for North American mid-market companies have continued to average just above 7x EBITDA, which is consistent with the previous three years.

North American buyout transactions - Enterprise value/EBITDA multiples



Source: GF Data, Mid-Market M&A Transactions up to \$250 million.

Our team experienced the same trends:

- The majority of our pre-COVID transactions had restarted by September as the companies had performed well which led to a very busy Q4 with transaction closings. By the end of December, we had also closed deals that were signed up and started in this post-COVID environment.
- Food, software, health and wellness tech, logistics, cleaning supplies were examples of sectors represented in our closed deals.
- Valuations have held up. For transactions that restarted, none experienced a re-trade in price and only a few had some renegotiations around more sharing of risk between buyer and seller, such as an earn-out. Just before the holiday break, we held bid dates for a number of M&A processes we are running. In each of them, we received multiple offers from interested buyers, and at valuation ranges well within expectations we would have had pre-COVID.

Looking forward

Notwithstanding the continued uncertainties of regional lockdowns, travel restrictions, challenges experienced by certain sectors, etc., there are reasons for optimism. Companies are now battle-tested, government programs continue to provide support, vaccinations are picking up pace and there is the prospect of warmer days ahead – both literally and metaphorically.

We share these sentiments and are anticipating a busy year now that there appears to be broad consensus and confidence in the future, a key ingredient for any M&A market.

Our current pipeline is strong

- We have the highest number of active mandates than we have had for many years and anticipate the few deals that are still on hold will restart and add to this list during the year.
- Private equity and corporate buyers returned 3-6 months ago with capital in hand. For high quality companies, it remains a sellers market. We are now seeing business owners return to the market, buoyed by attractive valuations as well as COVID fatigue.
- Many companies are performing well financially and the 'new normal' EBITDA is being evidenced. With Q3 and Q4 in the books, buyers are gaining confidence upon which to base their valuations. Our clients now have comfort over their financial budgets and expect to be able to deliver consistent results as we move through sale processes in 2021.
- In addition to sectors that have benefitted from the pandemic, we are now seeing a broadening of industries and sub-sectors undertaking transactions. Of particular interest has been the increase in product distribution businesses which now account for over 30% of our transaction pipeline (average 10% typically). Examples include industrial, consumer, fuel, lumber, steel, and hardware.
- Certain sectors such as travel, hospitality, retail, some manufacturing, as well as some businesses operating in regions heavily impacted by lock-downs have been harder hit by the pandemic. We anticipate M&A activity in these industries will remain muted for the near-term as owners will prefer to wait for a recovery before deciding to transact.

Debt market is competitive again, for the right business

- For much of last year, lenders focused on supporting the needs of existing clients, pausing new deal activity. With portfolios performing better than perhaps anticipated, lenders began to selectively review new opportunities by Q3.
- Now, for companies that operate in a sector that has seen no permanent shift in consumer behaviour and have shown themselves to be resilient in their financial performance, leverage is available at pre-COVID levels and there is little, and in some cases no, tightening of debt terms.
- Much attention is being paid to understanding the impact of COVID on the financials. Careful examination of the sustainability of favourable results on the one hand, as well as assessing the aggressiveness of normalizing COVID-related adjustments.

Robust appetite for tech-focused M&A expected to continue


- US\$1T+ of dry powder is held by PE firms and strategic buyers to fund tech M&A.
- The record pace of tech M&A activity resumed after the briefest of pauses in Q2 and now accounts for approximately 1 in 4 of our transactions.
- We are seeing strong interest and rising multiples within healthcare IT and eCommerce, as well as SaaS aimed at small and medium-sized business, software that helps communication and collaboration amongst employees and DevOps which help shorten software development life cycles.
- CIBC digital healthcare client Insig is a perfect example of this trend. In November, we acted as exclusive financial advisor on its \$50 million sale to WELL Health.

Getting deals done remotely, seems to be working

- The continued closure of the U.S.-Canada border remains a challenge for some deals, particularly if parties have not met before. This should favour Canadian buyers, although it is worth noting that over half of the transactions we closed in 2020 were with U.S. or international buyers.
- We have all become accustomed to working remotely. Management presentations via video conference, virtual site tours and
 Zoom diligence meetings are commonplace now. One example of evolving practices is that some clients are hiring corporate
 production firms to produce videos for our M&A process to be included with our usual sell-side marketing materials to help
 position the acquisition opportunity.

Our 2020 credentials

Below are some of the transactions that we have closed in the last 12 months. We wish you all the best for a safe and successful 2021 and look forward to speaking with you in the near future.



About us

CIBC Mid-Market Investment Banking is a leading M&A advisor, providing services to private companies.

- Divestitures
- Acquisitions and management buyouts
- Raising equity capital and securing debt financing

cibc.com/mmib

Contacts:

Vancouver
Grant Wallace
604 374-5828
grant.wallace@cibc.com

Edmonton
Graham Drinkwater
587 983-3134
graham.drinkwater@cibc.com

Toronto

Trevor Gough 416 271-3660 trevor.gough@cibc.com

Dylan Moran 289 259-7687 dylan.moran@cibc.com

Wes Zimmerman (Financial Sponsor Coverage) 416 669-3086 wes.zimmerman@cibc.com

Montreal

Philippe Froundjian 514 927-5173 philippe.froundjian@cibc.com

403 200-9171 amun.whig@cibc.com

Amun Whig

Calgary

Amir Tabet 587 879-4076 amir.tabet@cibc.com

Christian Davis
416 371-7238
christian.davis@cibc.com

Daniel Lee (Technology) 416 617-3071 daniel.lee@cibc.com lain Gallagher 647 531-6044 iain.gallagher@cibc.com

Asha Soares (Technology) 647 405-1024 asha.soares@cibc.com

Gabriel Fugère 514 836-0773

gabriel.fugere@cibc.com

Halifax

Adrian Snow 902 789-9544 adrian.snow@cibc.com

This document has been prepared by CIBC Capital Markets FOR DISCUSSION PURPOSES ONLY. CIBC Capital Markets expressly disclaims any liability to any other person who purports to rely on it. These materials may not be reproduced, disseminated, quoted from or referred to in whole or in part at any time, in any manner or for any purpose, without obtaining the prior written consent of CIBC Capital Markets. The materials described herein are provided "as is" without warranty of any kind, either express or implied, to the fullest extent permissible pursuant to applicable law, including but not limited to the implied warranties of merchantability, operation, usefulness, completeness, accuracy, timeliness, reliability, fitness for a particular purpose or non-infringement. The information and data contained herein has been obtained or derived from sources believed to be reliable, without independent verification by CIBC Capital Markets, and we do not represent or warrant that any such information or data is accurate, adequate or complete and we assume no responsibility or liability of any nature in connection therewith. CIBC Capital Markets assumes no obligation to update any information, assumptions, opinions, data or statements contained herein for any reason or to notify any person in respect thereof.

CIBC Capital Markets is a trademark brand name under which Canadian Imperial Bank of Commerce ("CIBC"), its subsidiaries and affiliates provide products and services to our customers around the world. Securities and other products offered or sold by CIBC Capital Markets are subject to investment risks, including possible loss of the principal invested. Each subsidiary or affiliate CIBC is solely responsible for its own contractual obligations and commitments. Unless stated otherwise in writing CIBC Capital Markets products and services are not insured by the Canada Deposit Insurance Corporation, or other similar deposit insurance and are not endorsed or guaranteed by any bank. CIBC Capital Markets and the CIBC Cube Design are trademarks of CIBC, used under license.